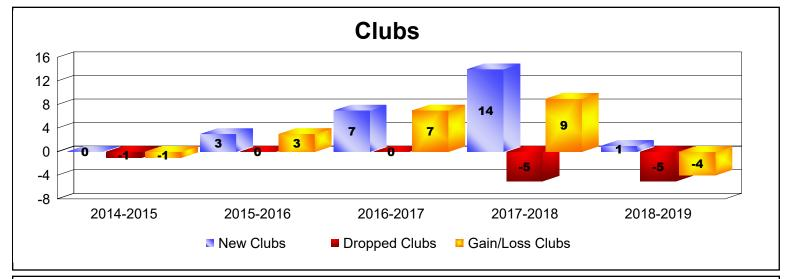
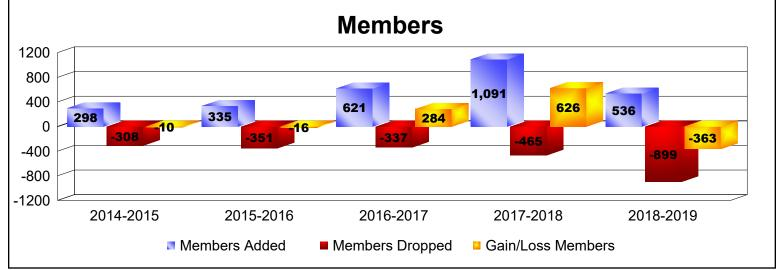
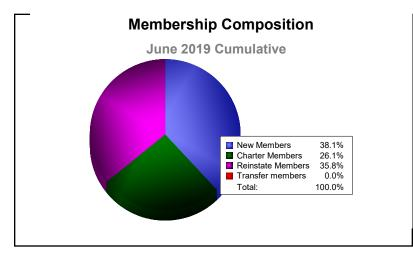
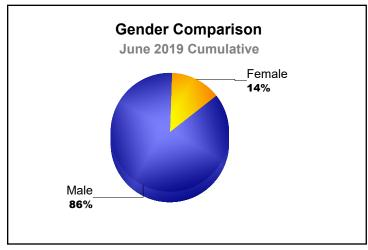
District 318 B As of June 2019 Cumulative

Year	New Clubs	Dropped Clubs	Gain/ Loss Clubs	New Members	Charter Members	Reinstate Members	Transfer Members	Total Member Added	Total Members Dropped	Gain/ Loss Members
2014-2015	0	-1	-1	264	7	26	1	298	-308	-10
2015-2016	3	0	3	210	91	32	2	335	-351	-16
2016-2017	7	0	7	406	185	29	1	621	-337	284
2017-2018	14	-5	9	642	420	27	2	1091	-465	626
2018-2019	1	-5	-4	204	140	192	0	536	-899	-363
Average	5	-2	3	345	169	61	1	576	-472	104









MBR0065 Page 1 of 1 10/23/2019 1:29:20PM